### Home Learning: Activity Grids

### Early Level

- Page 2 Spelling
- Page 3 Speech and Language
- Page 4 Reading Bingo
- Page 5 Mixed Subject Activities

### First Level

- Page 6 Spelling
- Page 7 Speech and Language / Maths and Numeracy
- Page 8 Reading Bingo
- Page 9 Mixed Subject Activities

### Second Level

- Page 10 Spelling
- Page 11 Speech and Language/ Maths and Numeracy
- Page 12 Reading Bingo
- Page 13 Mixed Subject Activities

### General

- Page 14 P.E.
- Page 15 Take Time Out
- Page 16 Helping at Home
- Page 17 Coping Calendar
- Page 18 STEM Challenges
- Page 19 Non-screen Activities
- Page 20 Eco
- Page 21 Photo Challenges

### Early Level Activity Grids (Nursery - P1)

Rainbow write your spelling words	Write a sentence using each spelling word.	Hop on one foot as you spell words, this is a great exercise in balance	Air write your words in the air.
Cut out letters from a newspaper or magazine and create your spelling words.	Dot to Dot words – create a dot to dot of each word.	Create a new group spelling activity to help others learn their words.	Write your words on a partner's back. Can they guess the word?
Create a hand clapping chant with a partner and spelling words. Record and share	Select 5 words and draw a picture for each one.	Draw a picture and hide your words inside.	Rainbow Words - spell words using different coloured crayons for each letter.
Draw a flower and in each petal write one of your words.	Write your spelling words forwards and backwards.	Use sand or soil to write out your spelling words	Use playdoh to make your spelling words
How many sounds do you recognise in your spelling words?	Use squirty cream to write out your spelling words	Make your body into the shape of each letter in the word. Can you make a dance?	Write your spelling words in capital letters and small letters.





### Early Level Speech and Language Home Activities

Think of as many words as you can which rhyme with:

Cat Key Ball

This means they sound the same at the end, e.g. cat-bat



Can you solve these riddles?
Who uses a hose to put out fires?
Who has a red cape and can fly?
Who is pink with a curly tail?
Who wears a pointy hat and rides a

broomstick?



How many syllables are there in these words? Bunny Teapot Crocodile Can you clap them out?



Category Game - In one minute, name as many.... Animals Fruit Colours ...as you can think of



You have a Magic Key which opens a castle door. Describe what it might look, feel and smell like. Can you draw it?



Read a short story together. Now talk about: Who was in the story? Where was the story set? What happened? What happened at the end?



How many doing words can you think of? What do you do when you get up in the morning? What do you do when you get home from school? What do you do at the weekend?



Go around your house and collect a number of items: What did you collect? What does it look like? (colour, shape) What could you use it for?





### BINGO

### Early level

A book about pirates	A blue book	A book about an animal	A book about a dragon	A magazine
A book with more than 15 pages	Your favourite book	A book about a family	A funny book	A book about toys
A pink book	A fairy tale	Free space	Your parent/ carer's favourite book	A book that rhymes
A book about a journey	A book about a princess	A book about weather	A book about a little boy	A book set in another country
A book with beautiful illustrations	A book about a little girl	A book about aliens	A non- fiction book	A yellow book

You will find lots of amazing books to read or listen to for free on these websites:

oxfordowl.co.uk booktrust.org.uk iPlayer.co.uk (bedtime stories) freechildrenstories.com magicblox.com storylineonline.net

stories.audible.com

OTHER	Minecraff Download/install Minecraff Education Edition. Take part in some of the challenges.	toytheater.com/balloon- pop/ Improve your mouse control	https://toytheater.com/maze/ aze/ Practise your keyboard skills.	Chrome Music Lab Experiment with creating your own songs and tunes.
ART AND DESIGN	<u>ABCya Animate!</u> Create your own simple animation online.	ABCya Paint! Create your own pictures and artwork.	www.coloringpaintingga	<u>Iate Paint</u> Become and artist and experiment with different styles and tools
MATHS & NUMERACY	<u>Sumdog</u> Visit 'Sumdog' for lots of fantastic, skill-based activities	Google Earth Can you find where you live? Explore different places! How long would it take you to trave! there?	Lots of fantastic games for free.	Maths Playground More fun and education games
LITERACY	WordArt.com Create beautiful word cloud art about someone or something.	Dance Mat Iyping Learn touch typing skills with this excellent resource.	Epic! Sign up for a free trial of Epic! Books. Free audio and picture books.	Teach Your Monster Io Read  A great online resource with lots of reading and phonics games. Available as an app or online.
CODING	<u>Iynker</u> Get coding on the Tynker website. You can create games, skins, animations and more!	Scratch Jr Download this app to learn all about the basics of coding	Morse Code Find out about Morse Code. Can you spell words using light or sound?	www.terrapinlogo.com/e <u>mu/beebot.html</u> Learn to code and control and online BeeBot

Please check with an adult before downloading or installing any software onto home devices.

### First Level Activity Grids (P2-P4)

Rainbow write your spelling words	Write a sentence using each spelling word.	Create an acrostic poem for one of your spelling words.	Create a word search and swap it with a friend.
Write your spelling words in order from least letters to most letters.	words in order from work out the sum of least letters to most each of your words letters.		Have a spelling test! Get someone else to test you on your words.
Spelling Code: Create a spelling code for each of your words.	Select 5 words and draw a picture for each one.	Rainbow Words - spell words using different coloured crayons for each letter.	Draw a picture and hide your words inside.
Play Headbandz with a partner. Give them clues to work out the word.  Rap your words - S to the P to the E to the Double L, spells SPELL!.		Ball toss back and forth with a partner spelling each other's words	Hop on one foot as you spell words, this is a great exercise in balance.
Dot to Dot words – create a dot to dot of each word	eate a dot to dot of missing letters. Show		Organise your words in reverse alphabetical order. Z – A.
Write a spelling word and then write at least two words made from the same letters. Example: slide side lie lid led etc	Use your spelling words to write a story. Underline your words.	.Backwards Words: Write your words out forward and then backwards.	Partner spell: Take it in turns to spell each other's word letter by letter.



### First Level Speech and Language Activities



Barrier Game: Take it in turns to describe items from your house can you guess what the other person is describing? Talk about colour, shape, size, use



talk about:

Who is in the story?

Where is the story set?

What happens?

How does the story end?

Now choose another letter and play again!

Work together to build a Lego Come up with an exciting story about an astronaut. Remember to model. Each person should pick a iob Engineer: describe the pieces and give the instructions Builder: listen carefully and build the model.



Think of as many words beginning

with 'b' as you can. You have one

minute!

Baking with an adult - can you follow the adult's instructions to make something delicious? Make sure you listen carefully!



Look at these words and see if you can work out: How many syllables are there? Does it rhyme with another word? What is the sound at the beginning of the word?

Dinosaur



Caterpillar

Read a short story and see if you can answer these questions: Who was in the story? Where was the story set? What happened? How did it end?

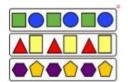


Ask a friend or adult to think of an object. Try to guess the object by only asking where questions: E.g. Would I find this object in my room? Would I find this object in a school? It's tricky!



### First Level Maths & Numeracy Home Activities

Create a repeating pattern using a variety of 2D shapes or 3D objects.



Create an addition/subtraction board game. Play it with your family.



Find as many different examples of numbers within the environment as you can.



Use a calendar to plan out some events for your family throughout the year. How many days or weeks are between events?

:

:

:

.

:

:



Estimate the length of different items in your house. Measure them with a ruler and check if you were correct.



Log on to Sumdog. How many questions can you answer correctly?



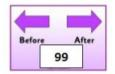
Carry out a survey on a subject of your choice. E.g. favourite TV programme, favourite chocolate, eye colour. Display the information using a graph.



Practise time tables facts. Focus on the times tables that you find most challenging.



Get someone to give you random numbers. Practise saying the number before and the number after.



Gather some items from your house. Sort them from lightest to



Imagine you have £10. Choose three sweets to buy. Work out the total cost and how much change you would have.



Draw/paint a picture which has at least one line of symmetry.





## Reading

or listen for 5 minutes to X a box!

### First level

A book about pirates	A book with no pictures	A comic book	A book with chapters	A magazine
A book with more than 30 pages	Your favourite book	A book about a family	A funny book	A book about the environment
A book with a character like you	A fairy tale	Free space	Your parent/ carer's favourite book	A book that rhymes
A book about a journey	A book about a princess	A book about weather	A book A boy	A book set in another country
A book with beautiful illustrations	A book about a girl	A book about aliens	A non- fiction book	A book based on a fable

You will find lots of amazing books to read or listen to for free on these websites:

oxfordowl.co.uk booktrust.org.uk

<u>iPlayer.co.uk</u> (bedtime stories)

Freechildrenstories.com magicblox.com storylineonline.net

stories.audible.com

CODING	LITERACY	MATHS & NUMERACY	ART AND DESIGN	OTHER
Tynker Get coding on the Tynker website. You can create games, skins, animations and more!	WordArt.com Create beautiful word cloud art about someone or something.	Sumdog Visit 'Sumdog' for lots of fantastic, skill-based activities	Quiver Visit this website to download free printable colouring which you can then make 3D using the app.	Chrome Music Lab Experiment with creating your own songs and tunes.
Scratch Get onto Scratch – explore and edit games. What can you make?	Dance Mat Typing Learn touch typing skills with this excellent resource.	Google Earth Can you map out a route between different destinations? How long would it take? What is the fastest way?	Pivot Animator Download a free copy and create your own stick man animation.	Minecraft Download/install Minecraft Education Edition. Take part in some of the challenges.
Code.org Visit code.org. Have a go at the Hour of Code Challenge.	Epic! Sign up for a free trial of Epic! Books. Free audio and picture books.	Photo Symmetry Can you take photographs of symmetrical objects? You could upload or print them.	ABCYA Pixel Paint Create your own pixel masterpieces using this online editor.	www.typinggames.zone// earn-mouse Improve your mouse control
Visit this excellent coding website to download software and create your own game.	Microsoft Word Practise using Microsoft word to improve your word processing skills.	MakerBrane Sign up for free or have a free trial to follow online building challenges.	Shape Collage Download this free collage maker. Create lovely artwork of photographs and images	Kahoot!  Create your own quiz or take part in one that has already been made.

Please check with an adult before downloading or installing any software onto home devices.

### Second Level Activity Grids (P5-P7)

Handwrite your spelling words in 5 different fonts	Write a sentence using each spelling word.	Create an acrostic poem for one of your spelling words.	Create a word search and swap it with a friend.
Use a dictionary to write the definition of your words.	Put your words into Wordle online	Play spelling value to work out the value of your words. Vowels = £1 2 syllables = £2 3 syllables+ = £3	Place your spelling words into groups. Explain how you grouped them.
Create a crossword using your words.	Ball toss back and forth with a partner spelling each other's words	Play Headbandz with a partner. Give them clues to work out the word.	Put your words onto a scale from easiest to spell – hardest to spell. Write a sentence explaining why you ordered them that way
With a partner, write 4 dictation sentences using your spelling words.	Write a conversation script between two people using your spelling words.	Create an abstract artwork using only your spelling words.	Hop on one foot as you spell words, this is a great exercise in balance.
Create a song using your words. Record yourself singing your words	Create a riddle for each of your spelling words	Create a tongue twister using your words.	Write a poem using your spelling words.
List the words into 'easy' and 'hard' categories and explain your choices	Choose 5 words you feel are the most challenging. Write them out 5 times each.	Create a new group spelling activity to help others learn their words.	Partner spell: Take it in turns to spell each other's word letter by letter.



### Second Level Speech and Language Home Activities



How well do you know your concepts such as big, small, long, short, curved, straight etc? Work with a partner to see if you can take turns to find bricks to match the descriptions - for example "find me the long, rectangular green brick".



Pick a word - can you make up a visualiser word map about the word, for example:

What is the start sound of the word? What is the end sound of the word? How many syllables are in the word? What is the meaning of the word? Can you use the word in a sentence? What type of word is it, e.g. verb/noun/adjective? Can you draw a picture to match?



Read a story together with someone at home. Once you have read the story talk about who was in the story; what the characters were doing in the story and what they were doing it with (for example playing on the swings); and where the story happened. This helps

develop your sentence structure and vocabulary; as well as helping you to better understand WH- questions!







Make a recipe together! Can you give your partner instructions about how to bake a cake? Can you listen to instructions from a partner and decorate a biscuit in a certain way?



Name as many words as you can within a category in 60 seconds! Ideas could include: different

Quick name!

foods, different methods of transport, countries around the world etc.



"who am I?" or "where am 1?" with a partner.

Example: "I work in a school and help children to learn - who am I?"; or "I am somewhere that is very quiet and I can see lots of people reading - where am I?".







Collect a mixture of random items from around the house and put them into a bag. Peek into the bag and describe one of the objects using as many adjectives as you can and see if your partner can guess what it is!



Work with a partner and sit across from each other. One person hold the instructions so that your partner can't see them and explain (using only your describing words - no pointing!!) what bricks are needed and where to put them to build a model. Your partner has to listen carefully to the instructions to find the correct bricks and put them in the correct places!



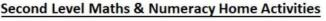
:

:

:

:

### Second Level Maths & Numeracy Home Activities





Estimate the perimeter and area of your garden or local park in metres. Convert it to cm and mm.



Use the internet to plan a weekend away for a family of 4. You must include transport and accommodation. You have a budget of £450.



Create a multiplication/division board game. Play it with your family.



Log on to Sumdog. How many questions can you answer correctly?



Using a TV magazine or a TV Planner choose different TV programmes or films. Note the start time, the end time and the duration of each one. Which lasts the longest?



Find as many different examples of numbers within the environment as you can.



Look through a catalogue or a website and find as many special offers as you can. E.g. 25% off or Buy One Get One Free. Work out if the offer is a good deal.



Practise time tables facts. Focus on the times tables that you find most challenging.



Build something out of Lego bricks. Work out the fraction of each coloured brick.



Get someone to give you random numbers. Practise saving the number before and the number after the number.



Choose a famous landmark and draw it to scale.



## Reading

### Second level

A book about a famous person	A book with no pictures	A comic book	A book with more than 10 chapters	A magazine
A book with more than 100 pages	Your favourite book	A book with a character just like you	A non- fiction book	A book about the environment
A book about space exploration	A fairy tale with an unexpected ending	Free space	Your parent/ carer's favourite book	A book that is part of a series
A book about a journey	A news article	A book about weather	A book about an invention	A book set in another country
A book with beautiful illustrations	A book about a natural disaster	A book by your favourite author	A funny book	A book based on a fable

You will find lots of amozing books to read or listen to for free on these websites:

<u>oxfordowl.co.uk</u>

<u>freechildrenstories.com</u>

booktrust.org.uk

Player.co.uk (bedtime stories)

magichlox.com storylineonline.net

CODING	LITERACY	MATHS & NUMERACY	ART AND DESIGN	OTHER
<u>Iynker</u> Get coding on the Tynker website. You can create games, skins, animations and more!	WordArt.com Create beautiful word cloud art about someone or something.	<u>Sumdog</u> Visit 'Sumdog' for lots of fantastic, skill-based activities	FotoFlexer Visit this online drawing editor and photo editor	Chrome Music Lab Experiment with creating your own songs and tunes.
Scratch Get onto Scratch – explore and edit games. What can you make?	Iyping Club Learn touch typing skills with this excellent resource.	Microsoft Excel Can you create a table with data and a graph? Access via Microsoft Teams app in GLOW	PhotoPea Similar to Photoshop, but free—want to enhance your skills? This is the place to go!	A Google A Day Can you solve the puzzle using Google?
Code.org Visit code.org. Have a go at the Hour of Code Challenge.	Epic!/Audible Sign up for a free trial of Epic! Books or Audible. Free audio books for a limited time.	Mecabricks Visit this Lego-like website. Use the workshop tab. to build different creations.	Pivot Animator Download a free copy and create your own stick man animation.	Minecraft Download/install Minecraft Education Edition. Take part in some of the challenges.
Visit this excellent coding website to download software and create your own game.	Microsoft Publisher Create a poster, flyer, newsletter and much more. Access via Microsoft Teams app in GLOW	<u>Iop Marks</u> Lots of fantastic games for free.	Create an amazing poster about any subject.	www.typerush.com/ Compete against others to type as fast as you can!

Please check with an adult before downloading or installing any software onto home devices.



### Keep Moving!



### **Body Coach**

Body Coach PE Lesson with Joe, 9am Live on YouTube (or access any time)



https://www.youtube.com/ channel/ UCAxW1XT0iEJo0TYlRfn6 rYQ

### Just Dance!

Dance challenges on Youtube to get you moving! A fun and energetic cardio workout!



https://www.youtube.com/ channel/UCOVIhde7N5uGDI FXXWWEbFQ

### Go Noodle

A range of fun workouts, videos, games and calming exercises



https://www.gonoodle.com /good-energy-at-homekids-games-and-videos/

### Kidz Bop

Follow dance moves to popular songs and have fun!



https://www.youtube.com/ channel/UCKEOXnj818IDa HvIcRigOBa

### Cosmic Kids

Fun yoga adventures taught through imaginative stories and settings. Relaxation and mindfulness also!



https://www.youtube.com/us er/CosmicKidsYoga

### Kids Hiit Workout

A high-intensity interval training, is a workout that combines intense bursts of exercise and short, active recovery periods.



https://www.youtube.com/w atch?v=L\_A\_HjHZxfI

Remember to take some time out to relax and spend time with your loved ones

Try choosing one or two a week

Take Time Out







Choose one each day



## Helping At Home







# COPING CALENDAR: KEEP CALM. STAY WISE. BE KIND CO







30 actions to look after ourselves and each other as we face this global crisis together. Please use & share ы

to help you keep 1 Make a plan calm and stay in contact

2 Enjoy washing they do for you! Remember all your hands.

eel grateful for

4 Stay hydrated,

eat healthy food mmune system and boost your sleep. No screens before bed or 10 Get good

world around you things that are beautiful in the 11 Notice five when waking up

and really listen

still and breathe. Repeat regularly

minutes to sit

Take five

to them

one to catch up

Call a loved

that you enjoyed

14 Play a game

when you were

everyone you interact with

positively to

yourself in a new

// Immerse

book, TV show

or podcast

13 Respond

and be willing to

friend and offer

neighbour or

Even if you're stuck indoors,

5 Get active.

6 Contact a

to help them

move & stretch

ask for help

you are feeling

Share what

way to do an extra 15 minutes of 18 Find a fun

or do something

music that really lifts your spirits

matters to you

your favourite

progress on a

15 Make some

project that

6 Rediscover

creative

something new

Learn

physical activity good in others 25 Look for the

and notice their strengths

try to let them go

turn off the news Stop scrolling and

that all feelings

nature. Breathe 29 Connect with

and notice life

continuing

30 Remember

and situations

pass in time

perspective and

worries into

tech-free day.

stories in the news

22 Find positive

and share these

with others

24 Put your

Make time acts of kindness to help others, however small 19 Do three

letter or message

for self-care. Do

something kind

for yourself

Senda

to someone you

can't be with

grateful to and people you're 27 Thank three important goal towards an small step

Take a

56

with others again plan to meet up Make a

later in the year



the freedom to choose our attitude in any given Everything can be taken from us but one thing:

set of circumstances 🥍 ~ Viktor Frankl









Find out more about the Ten Keys to Happier Living, including books, guides, posters and more here: www.actionforhappiness.org/10-keys









www.actionforhappiness.org

**ACTION FOR HAPPINESS** 





































Wicks style! Use your camera / Clips

Movie to share your recipe with

others!

creating a food tutorial video - Joe

Show off your cooking skills by

Make some pizza toast! All you need

Learn the basics of sewing! Watch Red Ted

Art sewing tutorials on YouTube. See if

techniques!

delicious smoothie that they'll want want to work for. Can you create a smoothie! Choose the company you Starbucks and Costa are trying to create the best Spring / Summer to sell in their stores?

Or create your own

recipe book using

**PicCollage!** 

Track your scores / coins in a game using a line graph. It can be any game (Times Table Rockstars,





Sumdog or a game of your choice!)

will float / sink - giving reasons why

What will happen if you half it or

take off the skin? Do you notice

anything about the items that float

sink?

Click play and choose your coding

Get coding on the Tynker website.

home, predict which ones you think

fruits and vegetables you have at

Float or sink experiment! Using the

code on my map! Can you tell what There's something wrong with the



Move North Move East Move East

instructions on how to get to the Create your own more advanced Challenge – Use compass points. code map (or game) and give Easy - Just use arrows. treasure / finish line.

is bread, cheese, tomato purée & the ingredients you'd like to put on your you can master some of the basic stitching

takes for each to freeze. Which one do you expect to freeze first / last? Why? various liquids and time how long it Make ice cubes or ice lollies from

> different ways to create animals / scenes. You could even paint your own rainbow

Get arty with your food! Cut food in

bread using sugar and food colouring!



Computer'. The Programmer gives the Computers a command. If I \_\_\_\_ (do loesn't do the correct command, they with your family! One person is the this...) If a Computer is too slow or this...), THEN you \_\_\_\_ (must do 'Programmer' & everyone else is a If - Then Coding Game! Play this

are out!

and see if you can draw the other side

using symmetry.

Outdoor maths! Explore your outside space and collect...anything! Leaves, Think of how you would like to sort organise them. Create a tally chart flowers, stones, sticks, feathers etc. and graph to show what you have could even print a photo, cut it in half

environment around you. It could be made (fences / windows / tiles). You natural (plants / animals) or man-Take photos of symmetry in the



created by The Royal Society and Brian Visit https://royalsociety.org/topicsmessage?

own code & write a

for some STEMtacular science experiments policy/education-skills/teacher-resourcesand-opportunities/brian-cox-experiments/ Cox! Take a photo or a video of your science in action!

### **Non-screen activities** you can do at home

What can you do when there's no school and you're stuck at home? Here are 25 fun ideas to choose from.



How many different words can you make from the letters in this sentence, below? Grab a pencil and paper and write a list! 2 Thank a community hero. Think of someone that helps you in some way and write a short letter to thank them. Thanks!

3 Get building! You could build a Lego model, a tower of playing cards or something else!

4 Can you create your own secret code? You could use letters, numbers, pictures or something etse! Can you get someone else to tru and crack it?

Start a nature dlary. Look out of the window each day and keep note of what you see. Birds, flowers. changes in the weather what else?

Learning from home is fun'

6 Hold a photo session. Use a camera or a mobile phone to take some snaps. What will you photograph? Your pets or toys perhaps?

**Build** a reading den. Find somewhere cosy. snuggle up and read your favourite book!



Can you create

8 Use an old sock to create a puppet. Con you put on a puppet show for



Make a list of all the electrical Items in each room of your home.

Can you come up with any ideas to use less electricity?

10 Design and make a homemade board game and play it with your family.



Do something kind for

someone, Can you pay them a compliment, make them something or help them with a trisk?



collect items to go in it that relate to a well known story. If you can't find an Item. you could draw a picture to include.

13 List making! Write a list of things that make you happy, things you're grateful for or things you are good at.



14 Design and make an obstacle course at home or in the garden, How fast can you complete it?



15 Can you invent something new?

Perhaps a gadget or something to help people? Draw a picture or write a description





17 Write a play script. Can you act it out to other



18 Read out loud to someone. Remember to read



9 Write a song or rap about your favourite subject.



20 Get sketching! Find a

photograph or picture of a person, place or object and sketch it.



Junk modelling! Collect and recucle materials such as yoghurt pots. tollet rolls and boxes and see what you can create with them.

22 Draw a map of your tocal area and highlight interesting



23 Write a postcard to your teacher. Can you tell them what you like most

about their class?

24 Draw a view. Look out of your window and draw what you see.



25 Get reading! What would you most like to learn about? Can you find out more about it in books? Can you find

a new hobby?

Pobble.com - More writing. More progress.



You can become an Eco Hero by taking part in these challenges at home!

Sort through your clothes and toys.

Make a bag to donate to charity.

(When it is safe.)

Reuse a plastic pot or tub to make a boat that floats. (Recycle it when you're done.)

Turn the tap off while you're brushing your teeth to save water.

Turn off your light, TV, PlayStation etc. when you're not using them to save energy.



Do an activity that doesn't need any electricity! E.g. read, draw, play hide & seek.

Make a collage using recycling only! How creative can you be?



Make a bird feeder from recycling. You could hang it from a window and watch the birds.



Decorate used tin cans to create eco friendly plant pots and vases. Refill the same cup or water bottle and use it all day to save water when washing





Can you photograph something that fits for each day? You can use a camera, phone, or device.

<b>Day 4</b> Animal	<b>Day 9</b> Something down low	<b>Day 14</b> Clothes	<b>Day 19</b> Something up high	<b>Day 24</b> Clouds
<b>Day 4</b>	<b>Day 8</b>	<b>Day 13</b>	<b>Day 18</b>	<b>Day 23</b>
Something Yellow	Something silly!	Numbers	Mess	Black and White
<b>Day 3</b>	<b>Day 7</b>	<b>Day 12</b>	<b>Day 17</b>	<b>Day 22</b>
Water	Something big	Something round	Something green	Words
<b>Day 2</b>	<b>Day 6</b>	<b>Day 11</b>	<b>Day 16</b>	<b>Day 21</b>
Nature	Outside the window	Family	Art and Craft	Metal
<b>Day 1</b>	<b>Day 5</b>	<b>Day 10</b>	<b>Day 15</b>	<b>Day 20</b>
Favourite toy	Vegetable	Something blue	Shadows	Something small

Check with an adult before sharing any photographs online